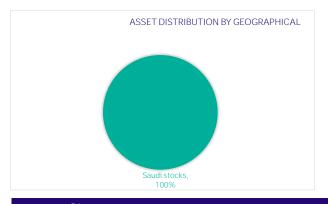
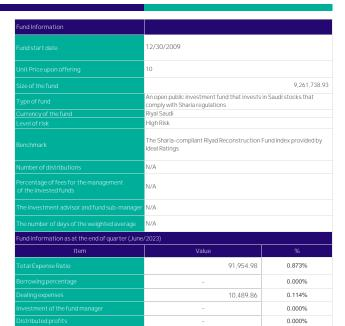
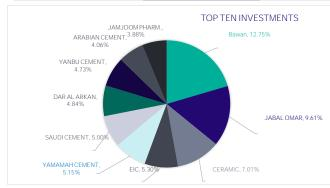


The objective of the fund	Date		
It is an open public fund that invests in Saudi stocks that are compatible with the Sharia regulations approved by the Sharia Committee and alms to	6/30/2023		
Definitions			
Standard Deviation	Most of the time the fund's monthly average return will fluctuate, at least, by this number		
	It determines the reward per unit of risk taken by the fund		
Tracking Error	Measure of how closely a portfolio follows its benchmark		
Beta	Risk relative to benchmark index		
	Difference between the fund's actual returns and the expected returns given its risk		
Information Ratio	The risk adjusted Excess return, shows manager's skill		
Price information as at the end of the quarter (Jun	e/2023)		
Price information as at the end of the quarter (Jun Unit Price Change in unit price (compared to the prevolus	9/2023) 19.10		
Price information as at the end of the quarter (Jun Unit Price Change in unit price (compared to the prevolus quarter)	19.10 19.10		
Price information as at the end of the quarter (Jun- Unit Price	19.10 16.44 481,602.70		
Price information as at the end of the quarter (Jun- Unit Price Change in unit price (compared to the prevolus quarter) Total units of the fund Total Net Assets			
Price information as at the end of the quarter (Jun Unit Price Change in unit price (compared to the prevolus quarter) Total units of the fund Total Net Assets P/E ration	19.10 16.44 481,602.70		
Price information as at the end of the quarter (Jun Unit Price Change in unit price (compared to the prevolus quarter) Total units of the fund	19.10 16.44 481,602.70		







Return								
Item	Return of 3 Months			Return Three years	Return Five years			
Fund Performance	16.46	30.13	16.52	66.88	68.03			
Benchmark Performance	14.35	27.10	9.96	35.05	24.76			
Performance difference	2.11	3.03	6.56	31.83	43.27			
Performance & Risk	Performance & Risk							
Performance & Risk standards					Five years			
Performance & Risk standards Standard Deviation	3 Months 1.49	YTD 2.40	One year 17.53	Three years 21.10	Five years 23.06			
Standard Deviation	1.49	2.40	17.53	21.10	23.06			
Standard Deviation Sharpe Ratio	1.49 10.18	2.40 11.58	17.53 0.73	21.10 0.82	23.06 0.41			
Standard Deviation Sharpe Ratio Tracking Error	1.49 10.18 2.35	2.40 11.58 1.75	17.53 0.73 5.10	21.10 0.82 4.29	23.06 0.41 3.90			



Disclaimer

Past performance is neither an indication nor a guarantee of future returns. The value of units and income from them can go up or down, investors may receive less than what they have originally invested. Additionally, fees charged on funds and currency exchange rates may have additional adverse effects. Investors should consider their individual, and financall situation prior to entering into a specific product/fund and should seek advice from investment and legal professionals. Detailed and specific conformation related to the product is provided in the terms and conditions, applicable to the fund which should be read and understood prior to entering into it.

Contact Details

Riyad Capital Head Office Garnada Business Park 2414 Al-Shohda Dist. Unit No 69, Riyadh 13241-7279 Saudi Arabia Tel: 920012299 Email address: ask@riyadcapital.com http://www.riyadcapital.com/en/

Riyad Capital is a Saudi Closed Joint Stock Company with Paid up capital of SR 500 million, licensed by the Saudi Arabian Capital Market Authority NO.07070-37.

Commercial Registration No: 1010239234. Head Office: Granada Business Park 2414 Al-Shohda Dist. – Unit No 69, Riyadh 13241 - 7279 Saudi Arabia.