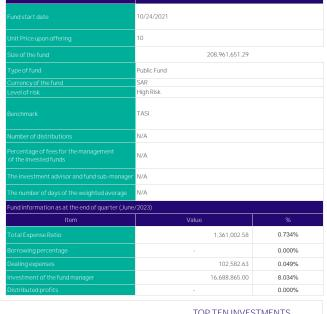
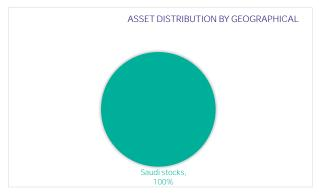
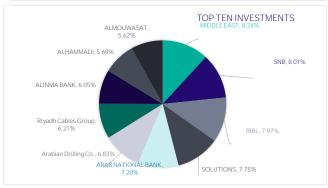
The objective of the fund	Date June 30, 2023			
It is an open-ended public fund that invests in Saudi stocks and aims to achieve capital growth in the medium and long term.				
Definitions				
Standard Deviation	Most of the time the fund's monthly average return will fluctuate, at least, by this number			
	It determines the reward per unit of risk taken by the fund			
Tracking Error	Measure of how closely a portfolio follows its benchmark			
	Risk relative to benchmark index			
	Difference between the fund's actual returns and the expected returns given its risk			
Information Ratio	The risk adjusted Excess return, shows manager's skill			
	5/2023)			
Price information as at the end of the quarter (June Unit Price Change in unit price (compared to the prevolus	16.68			
Price information as at the end of the quarter (June Unit Price Change in unit price (compared to the prevolus	16.68 15.26			
Price information as at the end of the quarter (June Unit Price Change in unit price (compared to the prevolus quarter)	16.68 15.26 12.454,768.24			
Price information as at the end of the quarter (June Unit Price Change in unit price (compared to the prevolus quarter) Total units of the fund Total Net Assets	16.68 15.26 12.454,768.24			
Price information as at the end of the quarter (June Unit Price Change in unit price (compared to the prevolus quarter) Total units of the fund Total Net Assets P/E ration	16.68 15.26 12.454,768.24			
Price information as at the end of the quarter (June Unit Price Change in unit price (compared to the prevolus quarter) Total units of the fund				







Return							
Item	Return of 3 Months						
Fund Performance	15.26	27.66	41.92	N/A	N/A		
Benchmark Performance	8.20	9.36	(0.56)	N/A	N/A		
Performance difference	7.06	18.30	42.48	N/A	N/A		
Performance & Risk							
Performance & Risk standards	3 Months	YTD	One year	Three years	Five years		
Performance & Risk standards Standard Deviation	3 Months 1.98	YTD 2.54	One year		Five years N/A		
				N/A			
Standard Deviation	1.98	2.54	11.97	N/A N/A	N/A		
Standard Deviation Sharpe Ratio	1.98 7.06	2.54 9.93	11.97 3.19	N/A N/A N/A	N/A N/A		
Standard Deviation Sharpe Ratio Tracking Error	1.98 7.06 3.08	2.54 9.93 2.84	11.97 3.19 8.31	N/A N/A N/A N/A	N/A N/A N/A		

und Information



Disclaime

Past performance is neither an indication nor a guarantee of future returns. The value of units and income from them can go up or down, investors may receive less than what they have originally invested. Additionally, fees charged on funds and currency exchange rates may have additional adverse effects. Investors should consider their individual. and financail situation prior to entering into a specific product/fund and should seek advice from investment and legal professionals. Detailed and specific conformation related to the product is provided in the terms and conditions, applicable to the fund which should be read and understood prior to entering into it.

Contact Details

Riyad Capital Head Office Garnada Business Park 2414 Al-Shohda Dist. Unit No 69, Riyadh 13241-7279 Saudi Arabia Tel: 920012299 Email address: ask@riyadcapital.com http://www.riyadcapital.com/en/

Riyad Capital is a Saudi Closed Joint Stock Company with Paid up capital of SR 500 million, licensed by the Saudi Arabian Capital Market Authority NO.07070-37.

Commercial Registration No: 1010239234. Head Office: Granada Business Park 2414 Al-Shohda Dist. – Unit No 69, Riyadh 13241 - 7279 Saudi Arabia.