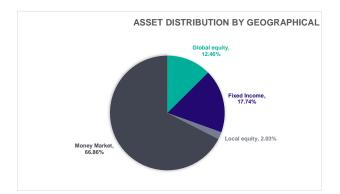
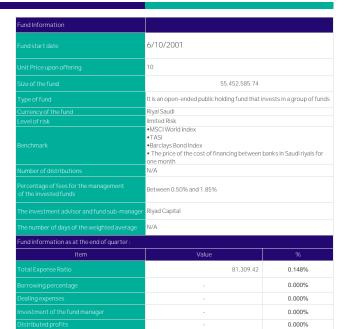
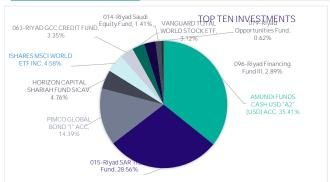


| The objective of the fund | Date | | | |
|--|---|--|--|--|
| It is a public open-ended fund that invests in a group of funds invested capital and achieving a competitive rate of return in the short term with | 3/31/2024 | | | |
| Definitions | | | | |
| Standard Deviation | Most of the time the fund's monthly average return will fluctuate, at least, by this number | | | |
| | It determines the reward per unit of risk taken by the fund | | | |
| Tracking Error | Measure of how closely a portfolio follows its benchmark | | | |
| | Risk relative to benchmark index | | | |
| | Difference between the fund's actual returns and the expected returns given its risk | | | |
| Information Ratio | The risk adjusted Excess return, shows manager's skill | | | |
| Price information as at the end of the quarter : | | | | |
| | 17.0 1.64 | | | |
| Change in unit price (compared to the prevolus quarter) | | | | |
| Total units of the fund | 3,195,978.13 | | | |
| | 54,620,159.62 | | | |
| | - | | | |
| Data lla addita di all'a accessibile la contra del | | | | |
| Details of the fund's ownership investments | | | | |
| Full Ownership | 100% | | | |







| Return (cumulative) | | | | | |
|--|----------------------|----------------------|----------------------|------------------------|----------------------|
| Item | | | | | |
| Fund Performance | 1.64 | 1.64 | 6.00 | 7.11 | 12.78 |
| Benchmark Performance | 1.83 | 1.83 | 7.36 | 8.47 | 12.65 |
| Performance difference | (0.19) | (0.19) | (1.36) | (1.36) | 0.13 |
| Performance & Risk | | | | | |
| | | | | | |
| Performance & Risk standards | 3 Months | YTD | One year | Three years | |
| Performance & Risk standards Standard Deviation | 3 Months 0.14 | YTD 0.14 | One year | Three years | Five years 1.79 |
| | | | | | |
| Standard Deviation | 0.14 | 0.14 | 1.73 | 1.99 | 1.79 |
| Standard Deviation Sharpe Ratio | 0.14 1.97 | 0.14 1.97 | 1.73 0.28 | 1.99 (0.19) | 1.79 0.20 |
| Standard Deviation Sharpe Ratio Tracking Error | 0.14 1.97 0.05 | 0.14 1.97 0.05 | 1.73 0.28 0.49 | 1.99 (0.19) 0.75 | 1.79 0.20 1.03 |



Disclaime

Past performance is neither an indication nor a guarantee of future returns. The value of units and income from them can go up or down, investors may receive less than what they have originally invested. Additionally, fees charged on funds and currency exchange rates may have additional adverse effects. Investors should consider their individual, and financall situation prior to entering into a specific product/fund and should seek advice from investment and legal professionals. Detailed and specific conformation related to the product is provided in the terms and conditions, applicable to the fund which should be read and understood prior to entering into it.

Contact Details

Riyad Capital Head Office Garnada Business Park 2414 Al-Shohda Dist. Unit No 69, Riyadh 13241-7279 Saudi Arabia Tel: 920012299 Email address: ask@riyadcapital.com http://www.riyadcapital.com/en/

Riyad Capital is a Saudi Closed Joint Stock Company with Paid up capital of SR 500 million, licensed by the Saudi Arabian Capital Market Authority NO.07070-37. Commercial Registration No: 1010239234. Head Office: Granada Business Park 2414 Al-Shohda Dist. – Unit No 69, Riyadh 13241 - 7279 Saudi Arabia.