Riyad American Equity Fund



*Not annualized if less than one year

October-23

Fund Facts	
Fund Type	Equity
Shari'ah Status	Conventional
Fund Currency	US Dollar (USD)
NAV	118.54
Fund Size (AuMs)	3.92
Inception Date	May-92
Benchmark	S&P 500 Index

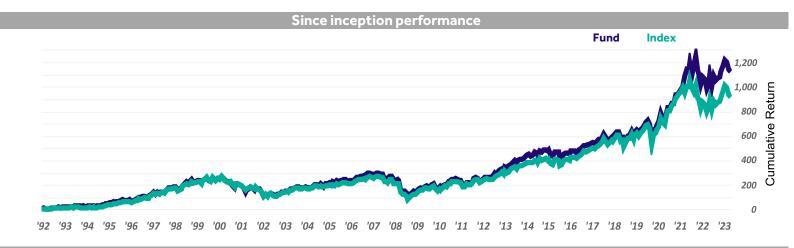
Fund Investment Objective
The Fund invests its assets completely in a portfolio of American Stocks sub-
managed by Fidelity International. The fund aims to provide long-term capital
growth within a high risk environment through investing its assets primarily in
American stocks.

Trading Information			
Bloomberg Ticker:	RIYAMER AB Equity		
Tadawul Ticker:	001004		
Administrative			
Initial/Minimum Balance	\$2,500.00		
Initial/Minimum Balance Min Subscription/Redemption	\$2,500.00 \$1,000.00		

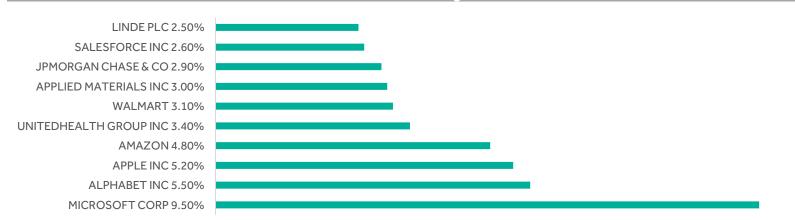
Administrative	
Initial/Minimum Balance	\$2,500.00
Min Subscription/Redemption	\$1,000.00
Valuation/Dealing Days	Mon, Tue & Wed
Settlement In	5 Business Days
Management Fee	1.50%
Subscription Fee	2.00%

1 2 3	4 5	6 7		
Low Risk	Meduim Risk	High Risk		
Risk Profile				
Subscription Fee	2.00%			
Management ree	1.50%			

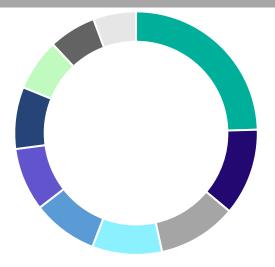
Performance in I	Fund Cur	rency			
Short Term Return*		3 Months	6 Months	9 Months	YTD
Fund	-1.26%	-7.09%	3.87%	2.91%	10.92%
Benchmark	-1.89%	-8.61%	3.40%	2.87%	10.85%
Calendar Returns	2022	2021	2020	2019	2018
Fund	-14.39%	39.59%	14.08%	29.17%	-7.88%
Benchmark	-21.07%	28.43%	15.52%	28.88%	-6.55%
Annualized Return	1 Year	3 Years	5 Years	10 Years	Since Inception
Fund	8.65%	14.57%	12.40%	10.15%	8.18%
Benchmark	8.31%	8.64%	9.11%	9.05%	7.64%
Cumulative Return					
Fund	8.65%	50.37%	79.40%	162.94%	1085.43%
Benchmark	8.31%	28.21%	54.65%	137.84%	912.95%
Statistical Analysis					
	1 Year	3 Years	5 Years	10 Years	Since Inception
Excess Return	0.34%	5.93%	3.29%	1.10%	0.54%
Alpha	0.64%	6.73%	3.79%	1.62%	1.04%
Beta	0.96	0.89	0.93	0.94	0.95
Standard Deviation	14.72%	16.73%	18.33%	15.06%	15.46%
Sharpe Ratio	0.25	0.76	0.58	0.60	0.38
Information Ratio	0.18	0.65	0.46	0.21	0.13
Tracking Error	1.84%	8.94%	7.08%	5.22%	5.18%







Sector allocation



- SOFTWARE & SERVICES 16.40%
- HEALTH CARE EQUIPMENT & SERVICES 7.70% MEDIA & ENTERTAINMENT 7.00%
- CONSUMER DISCRETIONARY DISTRIBUTION & RETAIL 6.20% TECHNOLOGY HARDWARE & EQUIPMENT 5.80% INSURANCE 5.60%

MATERIALS 5.50%

SEMICONDUCTORS & SEMICONDUCTOR EQUIPMENT 4.60%

Disclaimer:

Riyad Capital is an authorized person under the Authorized Person Regulations with license number "07070-37" granted by the Capital Market Authority. Riyad Capital, the registered office of which is at P.O. Box 2414 Al-Shohda Dist, Riyadh 13241 – 7279, Saudi Arabia. ("www.riyadcapital.com"). Past performance is not a guarantee of future returns. The value of units, the income from them, the prices and currencies of the funds, can go down as well as up. Investors may get back less than he or she originally invested. Additionally fees shall apply on the fund. Changes in currency rates may have an adverse effect on the value, price or income of the security. To ensure proper understanding of the fund and its suitability for you according to your risk tolerance, we recommend that you seek a specialized investment advisor. More information about the fund is available in the Terms and Conditions applicable to that fund and should be read carefully before investina.